

| Customer   |  |  |  |  |
|--|--|--|--|--|
| Description DC FAN   |  |  |  |  |
| Part NoR E V   |  |  |  |  |
| Delta Model No. <u>AFB0412HHB-F00</u> REV. 01  |  |  |  |  |
| Sample Issue No  |  |  |  |  |
| Sample Issue Date SEP.11.2007  |  |  |  |  |
| PLEASE SEND ONE COPY OF THIS SPECIFICAITON<br>BACK AFTER YOU SIGNED APPROVAL FOR<br>PRODUCTION PRE-ARRANGMENT. |  |  |  |  |
| APPROVED BY:   |  |  |  |  |
| DATE :   |  |  |  |  |

DELTA ELECTRONICS, INC. TAOYUAN PLANT 252, SHANG YING ROAD, KUEI SAN INDUSTRIAL ZONE TAOYUAN SHIEN, TAIWAN, R.O.C. TEL:886-(0)3-3591968 FAX:886-(0)3-3591991

#### DELTA ELECTRONICS, INC. 252, SHANG YING ROAD, KUEI SAN TAOYUAN HSIEN 333, TAIWAN, R. O. C.

TEL : 886-(0)3-3591968 FAX : 886-(0)3-3591991

### SPECIFICATION FOR APPROVAL

| Customer:          |                |           |
|--------------------|----------------|-----------|
| Description:       | DC FAN         |           |
| Customer P/N:      |                | REV:      |
| Delta Model NO.:   | AFB0412HHB-F00 |           |
| Sample Rev:        | 01             | Issue NO: |
| Sample Issue Date: | SEP.11.2007    | Quantity: |

#### 1. SCOPE:

THIS SPECIFICATION DEFINES THE ELECTRICAL AND MECHANICAL CHARACTERISTICS OF THE DC BRUSHLESS AXIAL FLOW FAN. THE FAN MOTOR IS WITH TWO PHASES AND FOUR POLES.

#### 2. CHARACTERS:

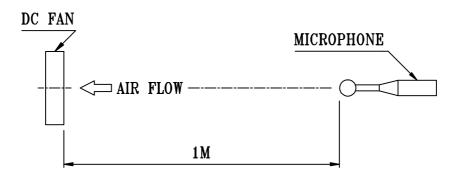
| ITEM                                       | DESCRIPTION  |
|--|--|
| RATED VOLTAGE                              | 12 VDC   |
| OPERATION VOLTAGE                          | 7.0 - 13.8 VDC   |
| INPUT CURRENT                              | 0.13 (MAX. 0.20) A   |
| INPUT POWER                                | 1.56 (MAX. 2.40) W   |
| SPEED                                      | 8300 R.P.M.  |
| MAX. AIR FLOW<br>(AT ZERO STATIC PRESSURE) | 0.325 (MIN. 0.292 ) M <sup>3</sup> /MIN.<br>11.48 (MIN. 10.31 ) CFM              |
| MAX. AIR PRESSURE<br>(AT ZERO AIRFLOW)     | 9.13 (MIN. 7.40 ) mmH <sub>2</sub> 0<br>0.359 (MIN. 0.291 ) inchH <sub>2</sub> 0 |
| ACOUSTICAL NOISE (AVG.)                    | 32.0 (MAX. 37.0) dB-A  |
| INSULATION TYPE                            | UL: CLASS A  |

(continued)

DELTA MODEL: AFB0412HHB-F00

| INSULATION STRENGTH | 10 MEG OHM MIN. AT 500 VDC<br>(BETWEEN FRAME AND (+) TERMINAL)                                     |
|---------------------|--|
| DIELECTRIC STRENGTH | 5 mA MAX. AT 500 VAC 50/60 Hz<br>ONE MINUTE, (BETWEEN FRAME AND<br>(+) TERMINAL)                   |
| EXTERNAL COVER      | OPEN TYPE  |
| LIFE EXPECTANCE     | 70,000 HOURS CONTINUOUS OPERATION<br>AT 40 °C WITH 15 ~ 65 %RH.                                    |
| ROTATION            | CLOCKWISE VIEW<br>FROM NAME PLATE SIDE   |
| LEAD WIRE           | UL 1007 -F- AWG #24<br>BLACK WIRE NEGATIVE(-)<br>RED WIRE POSITIVE(+)<br>BLUE WIRE FREQUENCY(-F00) |

- NOTES: 1. ALL READINGS ARE MEASURED AFTER STABLY WARMING UP THROUGH 10 MINUTES.
  - 2. THE VALUES WRITTEN IN PARENS, ( ), ARE LIMITED SPEC.
  - 3. ACOUSTICAL NOISE MEASURING CONDITION:



NOISE IS MEASURED AT RATED VOLTAGE IN FREE AIR IN ANECHOIC CHAMBER WITH B & K SOUND LEVEL METER WITH MICROPHONE AT A DISTANCE OF ONE METER FROM THE FAN INTAKE.

A00

# DELTA MODEL: AFB0412HHB-F00

3. MECHANICAL:

|    | 3-1. | DIMENSIONS     | SEE | DIMEN | SIONS   | DRA  | WING  |
|----|------|----------------|-----|-------|---------|------|-------|
|    | 3-2. | FRAME          |     | PLA   | STIC UI | r: ð | 4V-0  |
|    | 3-3. | IMPELLER       |     | PLA   | STIC UI | .: 9 | 4V-0  |
|    | 3-4. | BEARING SYSTEM |     | TWO   | BALL B  | EAF  | RINGS |
|    | 3-5. | WEIGHT         |     |       | 25.0    | ) G  | RAMS  |
| 4. | ENVI | RONMENTAL:     |     |       |         |      |       |

| 4-1. OPERATING TEMPERATURE | -10 | Т0 | +70  | DEG  | REF | E C |
|----------------------------|-----|----|------|------|-----|-----|
| 4-2. STORAGE TEMPERATURE   | -40 | TO | +75  | DEG  | REF | E C |
| 4-3. OPERATING HUMIDITY    |     |    | 5 T( | ) 90 | %   | RH  |
| 4-4. STORAGE HUMIDITY      |     |    | 5 T( | ) 95 | %   | RH  |
|                            |     |    |      |      |     |     |

#### 5. PROTECTION:

5–1. LOCKED ROTOR PROTECTION

IMPEDANCE OF MOTOR WINDING PROTECTS MOTOR FROM FIRE IN 96 HOURS OF LOCKED ROTOR CONDITION AT THE RATED VOLTAGE.

5–2. POLARITY PROTECTION

BE CAPABLE OF WITHSTANDING IF REVERSE CONNECTION FOR POSITIVE AND NEGATIVE LEADS.

#### 6. RE OZONE DEPLETING SUBSTANCES:

6-1. NO CONTAINING PBBs, PBBOs, CFCs, PBBEs, PBDPEs AND HCFCs.

7. PRODUCTION LOCATION

7-1. PRODUCTS WILL BE PRODUCED IN CHINA OR THAILAND OR TAIWAN.

DELTA MODEL: AFB0412HHB-F00

#### 8. BASIC RELIABILITY REQUIREMENT:

- 8–1. THERMAL CYCLING LOW TEMPERATURE: -40°C HIGH TEMPERATURE: +80°C SOAK TIME: 30 MINUTES TRANSITION TIME < 5 MINUTES DUTY CYCLES: 5
- 8-2. HUMIDITY EXPOSURE TEMPERATURE: +25°C ~ +65°C HUMIDITY: 90-98% RH @ +65°C FOR 4 HOURS/CYCLE POWER: NON-OPERATING TEST TIME: 168 HOURS
- 8-3. VIBRATION TEMPERATURE: +25°C ORIENTATION: X, Y, Z POWER: NON-OPERATING VIBRATION LEVEL: OVERALL gRMS=3.2

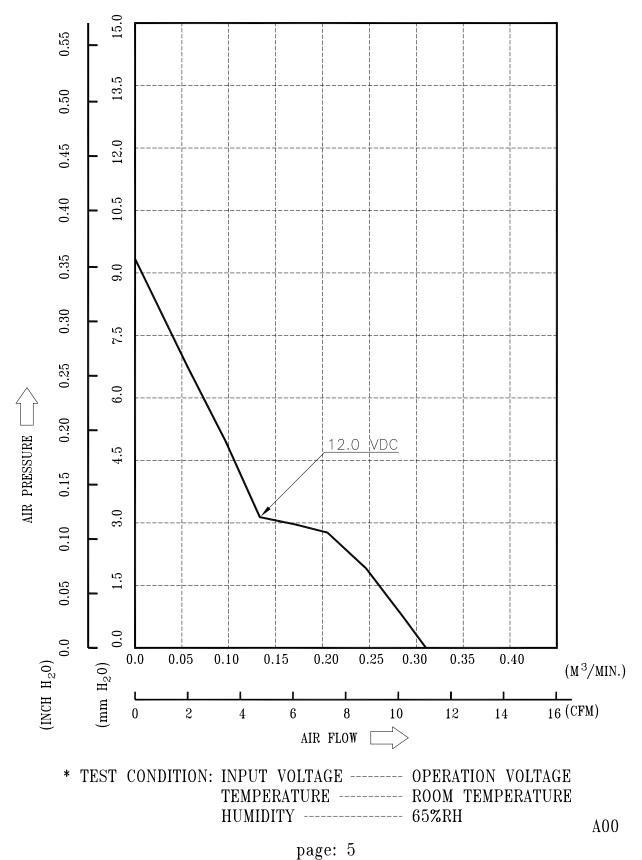
FREQUENCY(Hz)PSD(G^2/Hz)100.040200.100400.1008000.00210000.002

TEST TIME: 2 HOURS ON EACH ORIENTATION

- 8-4. MECHANICAL TEMPERATURE: +20°C SHOCK ORIENTATION: X, Y, Z POWER: NON-OPERATING ACCELERATION: 20 G MIN. PULSE: 11 ms HALF-SINE WAVE NUMBER OF SHOCKS: 5 SHOCKS FOR EACH DIRECTION
- 8-5. LIFE TEMPERATURE: MAX, OPERATING TEMPERATURE POWER: OPERATING DURATION: 1000 HOURS MIN.

DELTA MODEL: AFB0412HHB-F00

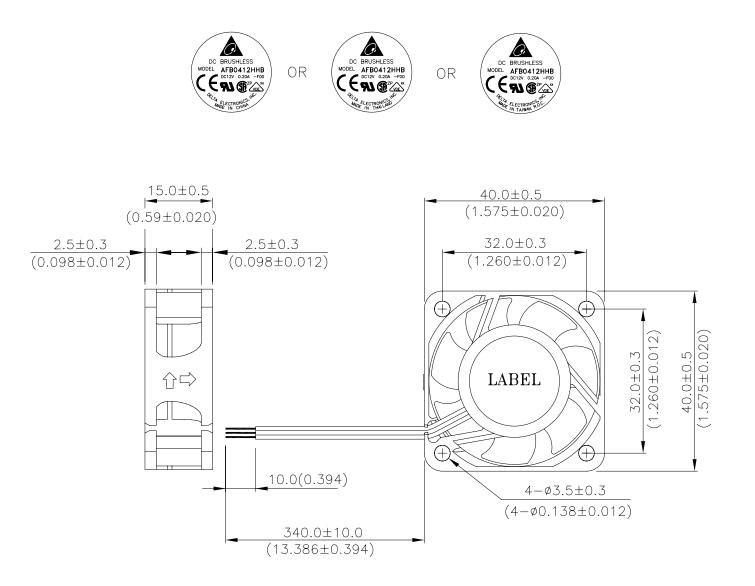
#### 9. P & Q CURVE:



DELTA MODEL: AFB0412HHB-F00

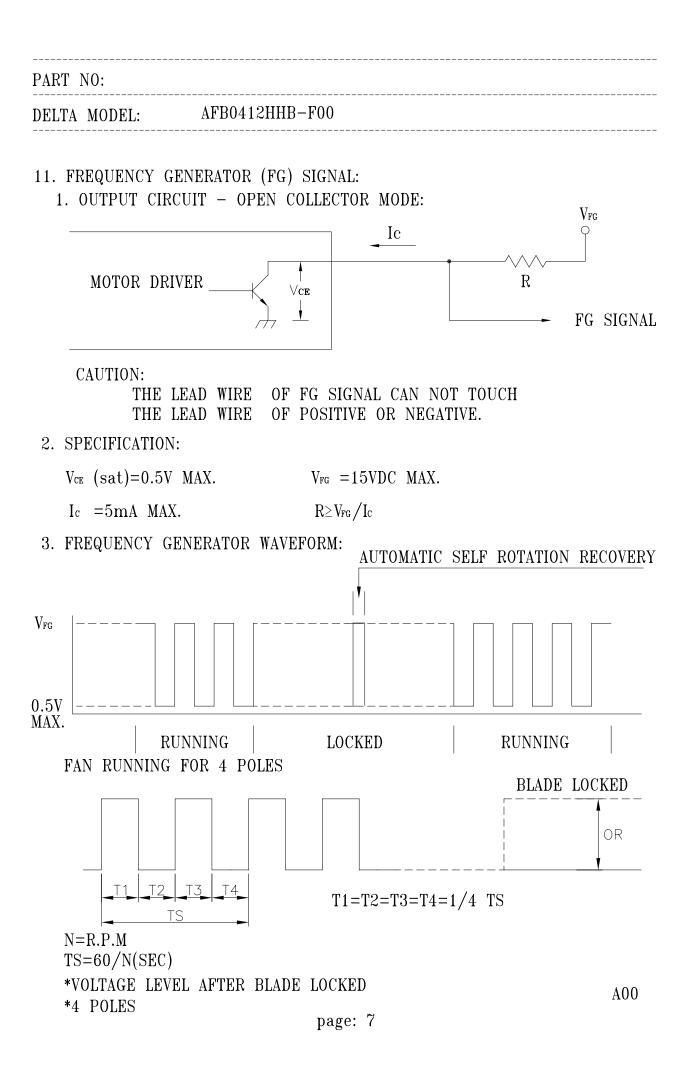
#### 10. DIMENSION DRAWING:

LABEL:



UL 1007 -F-AWG #24BLACK WIRE NEGATIVE(-) RED WIRE POSITIVE(+) BLUE WIRE FREQUENCY(-F00)

A00





## **Application Notice**

- **1.** Delta will not guarantee the performance of the products if the application condition falls outside the parameters set forth in the specification.
- 2. A written request should be submitted to Delta prior to approval if deviation from this specification is required.
- **3.** Please exercise caution when handling fans. Damage may be caused when pressure is applied to the impeller, if the fans are handled by the lead wires, or if the fan was hard-dropped to the production floor.
- 4. Except as pertains to some special designs, there is no guarantee that the products will be free from any such safety problems or failures as caused by the introduction of powder, droplets of water or encroachment of insect into the hub.
- 5. The above-mentioned conditions are representative of some unique examples and viewed as the first point of reference prior to all other information.
- 6. It is very important to establish the correct polarity before connecting the fan to the power source. Positive (+) and Negative (-). Damage may be caused to the fans if connection is with reverse polarity, if there is no foolproof method to protect against such error specifically mentioned in this spec.
- 7. Delta fans without special protection are not suitable where any corrosive fluids are introduced to their environment.
- 8. Please ensure all fans are stored according to the storage temperature limits specified. Do not store fans in a high humidity environment. We highly recommend performance testing is conducted before shipping, if the fans have been stored over 6 months.
- 9. Not all fans are provided with the Lock Rotor Protection feature. If you impair the rotation of the impeller for the fans that do not have this function, the performance of those fans will lead to failure.
- 10. Please be cautious when mounting the fan. Incorrect mounting of fans may cause excess resonance, vibration and subsequent noise.
- 11. It is important to consider safety when testing the fans. A suitable fan guard should be fitted to the fan to guard against any potential for personal injury.
- 12. Except where specifically stated, all tests are carried out at room (ambient) temperature and relative humidity conditions of 25°C, 65% RH. The test value is only for fan performance itself.
- 13. Be certain to connect an "4.7μF or greater" capacitor to the fan externally when the application calls for using multiple fans in parallel, to avoid any unstable power.